Automation Controller Release Notes

Release Automation Controller 4.2.0

Red Hat, Inc.

CONTENTS

1	Release Notes			
	1.1 Automation Controller Version 4.2	2		
	1.2 Automation Controller Version 4.1.3	3		
	1.3 Automation Controller Version 4.1.2	4		
	1.4 Automation Controller Version 4.1.1	5		
	1.5 Automation Controller Version 4.1	5		
	1.6 Automation Controller Version 4.0.1	6		
	1.7 Automation Controller Version 4.0	6		
2	Known Issues	8		
	2.1 Launching the ansible-runner component not working as expected	9		
	2.2 Deleted default orgs produces duplicate Ansible-Galaxy credentials	9		
	2.3 Isolated nodes unsupported in an OpenShift deployment	9		
	2.4 Browsers ignoring the autocomplete=off setting	9		
	2.5 Login via HTTP requires workaround	9		
	2.6 Job slicing and limit interactions	9		
	2.7 Misuse of job slicing can cause errors in job scheduling	10		
	2.8 Default LDAP directory must be configured to use LDAP Authentication	10		
	2.9 Potential security issue using X_FORWARDED_FOR in REMOTE_HOST_HEADERS	10		
	2.10 Server error when accessing SAML metadata via hostname	10		
	2.11 SAML authentication revokes admin role upon login	10		
	2.12 Live events status indicators	11		
	2.13 VMWare Self-Signed Certs	11		
	2.14 awx-manage inventory_import user	12		
	2.15 Upgrading Tower 3.8 existing Instance Groups on OCP deployments	12		
		12		
	2.16 Database on Disk Becomes Corrupted	12		
	2.17 Safari unable to establish connection to web socket			
	2.18 Local management not functioning as expected	13		
	2.19 Problems when using SSH customization	13		
	2.20 Database server installed on nodes	13		
	2.21 Reactivating OAuth authentication accounts which have been deleted	14		
	2.22 Using vaulted variables in inventory sourced from a project	14		
	2.23 Saved scheduled and workflow configurations and surveys	14		
3	Supported Locales			
4	Index	17		
5	Copyright © Red Hat, Inc.			
In	Index 1			
1110	inuex P			

Thank you for your interest in Red Hat Ansible Automation Platform controller. automation controller is a commercial offering that helps teams manage complex multi-tier deployments by adding control, knowledge, and delegation to Ansible-powered environments.

The *Automation Controller Release Notes* provides release notes, known issues, and related reference materials. This document has been updated to include information for the latest release of Automation Controller v4.2.0.

We Need Feedback!

If you spot a typo in this documentation, or if you have thought of a way to make this manual better, we would love to hear from you! Please send an email to: docs@ansible.com

If you have a suggestion, try to be as specific as possible when describing it. If you have found an error, please include the manual's title, chapter number/section number, and some of the surrounding text so we can find it easily. We may not be able to respond to every message sent to us, but you can be sure that we will be reading them all!

Automation Controller Version 4.2.0; May 26, 2022; https://access.redhat.com/

CONTENTS 1

RELEASE NOTES

Refer to the latest Product Documentation for Red Hat Ansible Automation Platform for the complete Automation Platform documentation.

1.1 Automation Controller Version 4.2

Introduced

 Graphical visualization of the automation topology to show the types of nodes, the links between them and their statuses

Added

- For VM-based installs, the controller will now automatically mount the system trust store in execution environments when jobs run
- Log Format For API 4XX Errors field to the Logging settings form to allow customization of 4xx error messages that are produced when the API encounters an issue with a request
- Ability to use labels with inventory
- Ability to flag users as superusers and auditors in SAML integration
- Support for expanding and collapsing plays and tasks in the job output UI
- Filtering job output UI by multiple event types
- Various default search filters to a number of list views
- Top-level list of instances to now be visible in the UI
- A pop-up message when a user copies a resource
- Job Templates tab to Credentials and Inventories to view all the templates that use that particular credential or inventory

Updated

- Controller to use Python 3.9
- Django's SESSION_COOKIE_NAME setting to a non-default value. **Note**, any external clients that previously used the sessionid cookie will need to change. Refer to Session Authentication for more detail.
- Controller to support podman-style volume mount syntax in the **Paths to expose to isolated jobs** field of the Jobs Settings of the UI
- Isolated path to be exposed in OCP/K8s as HostPath
- Upgraded Django from version 2.2 to 3.2

- Modified usage of ansible_facts on Advanced Search to add more flexibility to the usage of ansible_facts when creating a smart inventory
- The controller node for a job running on an execution node now incurs a penalty of 1 unit of capacity to account for the system load that controlling a job incurs. This can be adjusted with the file-based setting AWX_CONTROL_NODE_TASK_IMPACT.
- Project updates to always run in the controlplane instance group
- Slack notifications to allow replying to a thread instead of just channels
- UI performance to improve job output
- Job status icons to be more accessible
- Display of only usable inventories when launching a job
- Browser tab to show more information about which page the user is currently viewing
- Controller to now load variables *after* job template extra variables to prevent overriding the meta variables injected into each job run

Deprecated

- · The concept of "committed capacity" from Instance Groups due to the removal of RabbitMQ
- Inventory source option to **Update on project update** this field updates the inventory source if its project pulled a new revision. In the future, when updating an inventory source, the controller shall automatically run project updates if the project itself is set to **Update on launch**.

Removed

· Case sensitivity around hostcount

1.2 Automation Controller Version 4.1.3

Automation Controller fixes:

- Receptor no longer fails in FIPS mode
- Added the ability to exit gracefully and recover quickly when a service in the control plane crashes
- The create_partition method will skip creating a table if it already exists
- Having logging enabled no longer breaks migrations if the migration sends logs to an external aggregator
- Fixed the metrics endpoint (/api/v2/metrics) to no longer produce erroneous 500 errors

Execution Environment fixes:

- Enhanced the execution environment copy process to reduce required space in the /tmp directory
- Allowed execution environment images to be pulled from automation controller only
- Added the ansible-builder-rhel8 image to the setup bundle
- Modified base execution environment images so that controller backups can run in the container

Automation Controller UI fixes:

- Upon saving a schedule, the date chooser no longer changes to the day before the selected date
- Fixed the ability to create manual projects in Japanese and other supported non-English languages
- Forks information no longer missing in running job details

- Project selected for deletion is now removed as expected when running a project sync
- The **Admin** option in the Team Permissions is now disabled so that a user cannot select it when it is not applicable to the available organization(s)
- Large workflow templates no longer cause browsers to crash when linking nodes near the end of the template
- References to Ansible Tower are replaced with Automation Controller throughout the UI, including tooltips where documentation is referenced

Installation fixes specific to Automation Controller:

• Updated the Receptor to 1.2.3 everywhere as needed

1.3 Automation Controller Version 4.1.2

Automation Controller fixes:

- Upgraded Django version to 3.2 LTS
- System (management) jobs are now able to be canceled
- Rsyslog no longer needs manual intervention to send out logs after hitting a 40x error
- Credential lookup plugins now respect the AWX_TASK_ENV setting
- Fixed the controller to list valid subscriptions from Satellite when having multiple quantities from the same SKU
- Updated Receptor version to 1.2.1, which includes several fixes

Execution Environment fixes:

- The host trusted cert store is now exposed to execution environments by default. See Isolation functionality and variables for detail.
- Mounting the /etc/ssh or /etc/ to isolated jobs now works in podman
- User customization of execution environment mount options and mount paths are now supported
- Fixed SELinux context on /var/lib/awx/.local/share/containers and ensure awx as podman storage
- Fixed failures to no longer occur when the semanage fcontext has been already set for the expected directory

Automation Controller UI fixes:

- Fixed the ability to create manual projects in Japanese and other suppported non-English languages
- Fixed the controller UI to list the roles for organizations when using non-English web browsers
- · Fixed the job output to display all job type events, including source control update events over websockets
- Fixed the TypeError when running a command on a host in a smart inventory
- Fixed the encrypted password in surveys to no longer show up as plaintext in the Edit Order page

Installation fixes specific to Automation Controller:

- Fixed duplicate Galaxy credentials with no default organization
- Running the ./setup.sh -b out of the installer directory no longer fails to load group vars
- The installer no longer fails when IPV6 is disabled
- Fixed unnecessary become_user: root entries in the installation

- Modified database backup and restore logic to compress dump data
- Creating default execution environments no longer fails when password has special characters
- · Fixed installations of execution environments when installing without internet access
- Upgrading to AAP 2.1 no longer breaks when the Django superuser is missing
- Rekey now allowed with existing key

1.4 Automation Controller Version 4.1.1

- Added the ability to specify additional nginx headers
- Fixed analytics gathering to collect all the data the controller needed to collect
- Fixed the controller to no longer break subsequent installer runs when deleting the demo organization

1.5 Automation Controller Version 4.1

Introduced

- Connected Receptor nodes to form a control plane and execution mesh configurations
- The special controlplane instance group to allow for the task manager code to target an OpenShift Controller node to run the project update
- The ability to render a configured mesh topology in a graph in the installer
- Controller 4.1 execution nodes can be remote
- Node types for Controller 4.1 (control, hybrid, execution, hop, control, hybrid, execution, hop) installed for different sets of services and provide different capabilities, allowing for scaling nodes that provide the desired capability such as job execution or serving of web requests to the API/UI.

Added

- The ability for the platform installer to allow users to install execution nodes and express receptor mesh topology in the inventory file. The platform installer will also be responsible for deprovisioning nodes.
- Work signing to the receptor mesh so that control plane nodes have the exclusive authority to submit receptor
 work to execution nodes over the mesh
- Support for pre-population of execution environment name, description, and image from query parameters when adding a new execution environment in the Controller User Interface
- · Ability to trigger a reload of the topology configuration in Receptor without interrupting work execution
- Using Public Key Infrastructure (PKI) for securing the Receptor mesh
- Added importing execution environments from Automation Hub into the controller to improve the platform experience

Updated

- The controller to support new controller control plane and execution mesh
- Task manager will only run project updates and system jobs on nodes with node_type of "control" or "hybrid"
- Task manager will only run jobs, inventory updates, and ad hoc commands on nodes with node_type of "hybrid" or "execution"

- Heartbeat and capacity check to work with Receptor execution nodes
- · Reaper to work with the addition of execution nodes
- Controller User Interface to not show control instances as an option to associate with instance groups
- The Associate pop-up screen to display host names when adding an existing host to a group
- Validators for editing miscellaneous authentication parameters
- · Advanced search key options to be grouped
- · SAML variables default values
- Survey validation on Prompt on Launch
- · Login redirect

Deprecated

• None

Removed

• The ability to delete the default instance group through the User Interface

1.6 Automation Controller Version 4.0.1

- Upgraded Django version to 3.2 LTS
- Updated receptor to version 1.2.1

1.7 Automation Controller Version 4.0

Introduced

- Support for automation execution environments. All automation now runs in execution environments via containers, either directly via OpenShift, or locally via podman
- New PatternFly 4 based user-interface for increased performance, security, and consistency with other Ansible Automation Platform components

Added

- · Added identity provider support for GitHub Enterprise
- Support for RHEL system crypto profiles to nginx configuration
- The ability to disable local system users and only pull users from configured identity providers
- Additional Prometheus metrics for tracking job event processing performance
- New awx-manage command for dumping host automation information
- Red Hat Insights as an inventory source
- Ability to set server-side password policies using Django's AUTH_PASSWORD_VALIDATORS setting
- Support for Centrify Vault as a credential lookup plugin
- Support for namespaces in Hashicorp Vault credential plugin

Updated

- OpenShift deployment to be done via an Operator instead of a playbook
- Python used by application to Python 3.8
- Nginx used to version 1.18
- PostgreSQL used to PostgreSQL 12, and moved to partitioned databases for performance
- The "container groups" feature to general availability from Tech Preview; now fully utilizes execution environments
- Insights remediation to use new Red Hat Insights inventory source rather than utilizing scan playbooks with arbitrary inventory
- Subscriptions display to count hosts automated on instead of hosts imported
- Inventory source, credential, and Ansible content collection to reference controller instead of tower

Deprecated

• None

Removed

- Support for deploying on CentOS (any version) and RHEL 7
- Support for Mercurial projects
- Support for custom inventory scripts stored in controller (use awx-manage export_custom_scripts to export them)
- Resource profiling code (AWX_RESOURCE_PROFILING_*)
- Support for custom Python virtual environments for execution. Use new awx-manage tools for assisting in migration
- Top-level /api/v2/job_events/ API endpoint
- The ability to disable job isolation

CHAPTER

TWO

KNOWN ISSUES

- · Launching the ansible-runner component not working as expected
- Deleted default orgs produces duplicate Ansible-Galaxy credentials
- Isolated nodes unsupported in an OpenShift deployment
- Browsers ignoring the autocomplete=off setting
- Login via HTTP requires workaround
- Job slicing and limit interactions
- Misuse of job slicing can cause errors in job scheduling
- Default LDAP directory must be configured to use LDAP Authentication
- Potential security issue using X_FORWARDED_FOR in REMOTE_HOST_HEADERS
- Server error when accessing SAML metadata via hostname
- $\bullet \ \ SAML \ authentication \ revokes \ admin \ role \ upon \ login$
- Live events status indicators
- VMWare Self-Signed Certs
- awx-manage inventory_import user
- Upgrading Tower 3.8 existing Instance Groups on OCP deployments
- Database on Disk Becomes Corrupted
- Safari unable to establish connection to web socket
- Local management not functioning as expected
- Problems when using SSH customization
- Database server installed on nodes
- Reactivating OAuth authentication accounts which have been deleted
- Using vaulted variables in inventory sourced from a project
- · Saved scheduled and workflow configurations and surveys

2.1 Launching the ansible-runner component not working as expected

A change was made to the way the ansible-runner component is launched (the executable inside of the execution environment that the controller launches to run a playbook), introduced a backward incompatibility. It is highly recommended to always rebuild on top of the base execution environments that corresponds to the platform version you are using. This should be the ideal way to upgrade in general.

2.2 Deleted default orgs produces duplicate Ansible-Galaxy credentials

Despite being able to run subsequent installs when deleting the default organization, it does not automatically remove or fix duplicate Ansible-Galaxy credentials. Refer to the KCS article on How to remove duplicated Ansible-Galaxy credentials from the database for further detail.

2.3 Isolated nodes unsupported in an OpenShift deployment

Isolated nodes are not currently supported when deploying automation controller in OpenShift.

2.4 Browsers ignoring the autocomplete=off setting

automation controller leverages the autocomplete=off attribute on forms to relay to the browser that it should not autocomplete the fields within that form. In some scenarios, however, the browser may ignore this setting and attempt to save and/or autocomplete fields. This tends to happen on forms that appear to contain login fields like username and password, such as the *User* form and some *Settings* forms. Further investigation is underway to deliver options that prevent this behavior.

2.5 Login via HTTP requires workaround

To access controller nodes behind your load balancer (in traditional cluster controller installs) via HTTP, refer to the procedure described in the Troubleshooting section of the *Automation Controller Administration Guide*.

2.6 Job slicing and limit interactions

When passing a limit to a Sliced Job, if the limit causes slices to have no hosts assigned, those slices will fail, causing the overall job to fail.

2.7 Misuse of job slicing can cause errors in job scheduling

Job slicing is intended to scale job executions horizontally. Enabling job slicing on a job template divides an inventory to be acted upon in the number of slices configured at launch time and then starts a job for each slice.

It is expected that the number of slices will be equal to or less than the number of controller nodes. Setting an extremely high number of job slices (e.g., thousands), while allowed, can cause performance degradation as the job scheduler is not designed to schedule simultaneously thousands of workflow nodes, which are what the sliced jobs become.

2.8 Default LDAP directory must be configured to use LDAP Authentication

The ability to configure up to six LDAP directories for authentication requires a value. On the settings page for LDAP, there is a "Default" LDAP configuration followed by five-numbered configuration slots. If the "Default" is not populated, the controller will not try to authenticate using the other directory configurations.

2.9 Potential security issue using X_FORWARDED_FOR in REMOTE HOST HEADERS

If placing controller nodes behind some sort of proxy, this may pose a security issue. This approach assumes traffic is always flowing exclusively through your load balancer, and that traffic that circumvents the load balancer is suspect to X-Forwarded-For header spoofing.

2.10 Server error when accessing SAML metadata via hostname

When the controller is accessed via hostname only (e.g. https://my-little-controller), trying to read the SAML metadata from /sso/metadata/saml/ generates a sp_acs_url_invalid server error.

A configuration in which uses SAML when accessing the controller via hostname only instead of an FQDN, is not supported. Doing so will generate an error that is captured in the tower.log file and in the browser with full traceback information.

2.11 SAML authentication revokes admin role upon login

In previous versions of automation controller, the SAML adapter did not evaluate the System Auditor or System Admin roles for a user logging in. Because of this, the login process would not change a user's system roles that were granted through the User Interface. The adapter now has a setting called SAML User Flags Attribute Mapping to grant users logging in these roles based on either SAML attributes or roles, and the adapter defaults to removing these roles if unspecified akin to the LDAP adapter. Refer to the logic table that shows the relationship between how the role, attribute, and attribute value settings are configured and whether or not a user will be granted the System Admin/Auditor roles.

2.12 Live events status indicators

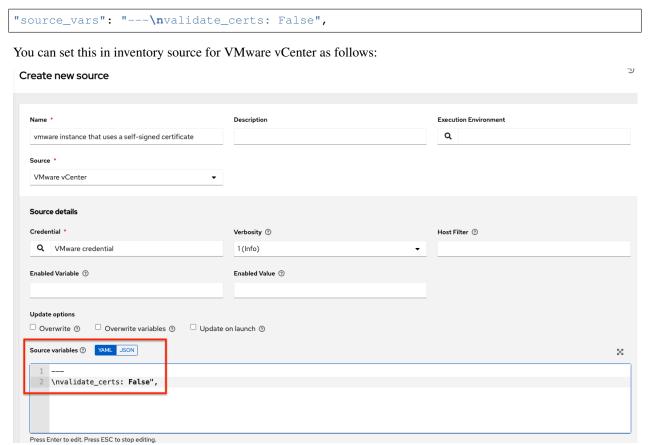
Live events status dots are either seen as a red or orange dot at the top of the automation controller Dashboard when something goes wrong. They are not seen at all when the system is in a healthy state. If you encounter a red or orange live events status indicator, even when your system seems fine, the following suggestions may offer a solution:

- Try manually refreshing/reloading your browser page.
- Try changing web browsers, as Firefox and Safari have been reported to have issues trusting self-signed certificates.
- Try creating a self-signed certificate that matches your DNS and import it into your trust manually.
- Try using an incognito or private browsing session.
- Try disabling your browser plugins to ensure none are blocking the service.

Live event status dots are used for troubleshooting problems with your controller instance. You can collect troubleshooting help by running a sosreport. As root, run the command sosreport from your system to automatically generate a diagnostic tar file, then contact Ansible's Support team with the collected information for further assistance. For more information on sosreport, refer to sosreport in the *Automation Controller Administration Guide*.

2.13 VMWare Self-Signed Certs

If you have a VMware instance that uses a self-signed certificate, then you will need to add the following to the *Source Vars* configuration of the Cloud Group:



2.14 awx-manage inventory_import user

In general, the use of awx-manage commands is supported when executed by the root or awx user. However, in automation controller 4.0, even when run as the root user, the command awx-manage inventory_import fails to authenticate with the private registry where the Red Hat execution environments are hosted. The workaround is to run the command as the awx user, given that the images should be pre-pulled by the installer which correctly authenticates.

2.15 Upgrading Tower 3.8 existing Instance Groups on OCP deployments

All job execution occurs in Container Groups for automation controller 4.0 deployed on OCP 4. Creating new "normal" Instance Groups is disabled in the user interface, however upon upgrade, nothing happens to regular instance groups. This is a known issue because any resources that attempt to use the normal instance group that contains control plane pods as instances will have 0 capacity and jobs will stay in the pending state indefinitely. The workaround is to delete all of these "normal" instance groups. By default, there is a Container Group where job execution will occur in the same namespace as the Controller pods are deployed. Additional capacity can be provided by configuring other Container Groups on the same or any other OpenShift 4 cluster.

2.16 Database on Disk Becomes Corrupted

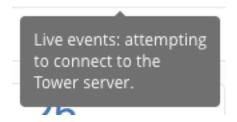
If the controller is not cleanly shutdown, it leaves a /var/lib/awx/beat.db file on disk. If that happens, the dispatcher won't start, and you must manually delete the /var/lib/awx/beat.db file and restart the controller before the dispatcher will start properly.

2.17 Safari unable to establish connection to web socket

The following connection error displays in the controller:







This error is the result of Safari silently refusing to establish a connection to a web socket that is using a self-signed certificate. To resolve this issue, you must set Safari to always trust the website upon first visiting it:

- 1. Close the current browser and revisit the site. An error message appears stating Safari can't verify the identity of the website.
- 2. Click Show Certificate.
- 3. Check the **Always trust...** when connecting to ... checkbox to allow Safari to accept the connection.

If you click **Continue** without checking the checkbox, this error will persist.

2.18 Local management not functioning as expected

All playbooks are executed by automation controller in a Linux container called an automation execution environment.

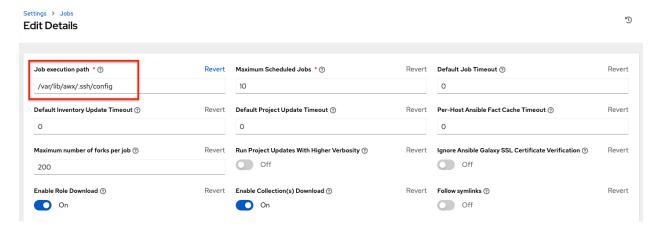
The use of delegate_to: localhost or local_action to manage the executing host will not function in this environment, as it will still be executing inside the container.

To manage the local host where execution is running, you will need to use the ssh connection plugin to connect from the container to the local host.

2.19 Problems when using SSH customization

The Job Isolation functionality in automation controller limits the directories available for playbooks to the project that is in use. If you are attempting to customize SSH behavior by using a custom SSH configuration in the awx user's home directory, this directory must be added to the list of directories exposed to the container.

For example, to add a custom SSH config in /var/lib/awx/.ssh/config and make it available for controller jobs, you can specify the path in the **Job Execution Isolation Path** field accessed from the **Jobs** tab of the Settings screen:



2.20 Database server installed on nodes

All nodes in the cluster get a database server even if the nodes do not have a database. This is unexpected and may take up space.

2.21 Reactivating OAuth authentication accounts which have been deleted

Once a user who logs in using social authentication has been deleted, the user will not be able to login again or be recreated until the system administrator runs a cleanup_deleted action with days=0 to allow users to login again. Once cleanup_deleted has been run, the controller must be restarted using the automation-controller-service restart command. Accounts which have been deleted prior to having the cleanup_deleted action run will receive a "Your account is inactive" message upon trying to login.

2.22 Using vaulted variables in inventory sourced from a project

When using inventory from a source control project, individual vaulted variable values are supported. Vaulted files are not currently supported.

2.23 Saved scheduled and workflow configurations and surveys

If a configuration of a job template is scheduled or added to a workflow with answers from a prompted survey, changing the Job Template survey to supply different variable names may cause the saved configuration to not function. The workaround is to delete the saved schedule configuration/workflow node, and recreate it with answers from the updated survey.

SUPPORTED LOCALES

Ansible Tower supports the following locales for UTC-friendly date and time information.

Tower automatically sets the locale preference based on the user's browser settings. For Safari, Internet Explorer, and older versions of Chrome as well as FireFox, this is handled automatically.

For newer versions of Chrome (v32 and later) and FireFox (v32 and later), Tower uses the language preferences set from your browser's language settings. The browser lists the user's preferred languages and selects the first in the array as the user's top choice, which Tower uses as the preferred locale. This means that you can change your browser's language and change your Tower locale preferences (although you may need to reload/refresh Tower in your browser to see this change.)

- az Cyrillic
- bg Bulgarian
- bs Bosnian
- ca Catalan
- cs Czech
- da Danish
- de German
- el Greek
- en-qb English (United Kingdom)
- es Spanish
- et Estonian
- eu Basque
- fa Persian
- fi-Finnish
- fo-Faroese
- fr French
- gl Galician
- he Hebrew
- hr Croatian
- hu Hungarian
- id Indonesian

- is Icelandic
- it Italian
- ja Japanese
- ka Georgian
- lt Lithuanian
- lv Latvian
- mk Macedonian
- nb Norwegian
- nl Dutch
- pl Polish
- pt-br Portuguese (Brazil)
- pt Portuguese
- ro Romanian
- ru Russian
- sk Slovak
- sl Slovenian
- sq Albanian
- sr Serbian
- sv Swedish
- th Thai
- tr Turkish
- uk Ukrainian
- vi Vietnamese
- zh-cn Chinese (simplified)
- zh-tw-Chinese (traditional)

CHAPTER FOUR

INDEX

• genindex

COPYRIGHT © RED HAT, INC.

Ansible, Ansible Automation Platform, Red Hat, and Red Hat Enterprise Linux are trademarks of Red Hat, Inc., registered in the United States and other countries.

If you distribute this document, or a modified version of it, you must provide attribution to Red Hat, Inc. and provide a link to the original version.

Third Party Rights

Ubuntu and Canonical are registered trademarks of Canonical Ltd.

The CentOS Project is copyright protected. The CentOS Marks are trademarks of Red Hat, Inc. ("Red Hat").

Microsoft, Windows, Windows Azure, and Internet Explore are trademarks of Microsoft, Inc.

VMware is a registered trademark or trademark of VMware, Inc.

Amazon Web Services", "AWS", "Amazon EC2", and "EC2", are trademarks of Amazon Web Services, Inc. or its affiliates.

OpenStackTM and OpenStack logo are trademarks of OpenStack, LLC.

ChromeTM and Google Compute EngineTM service registered trademarks of Google Inc.

Safari® is a registered trademark of Apple, Inc.

Firefox® is a registered trademark of the Mozilla Foundation.

All other trademarks are the property of their respective owners.

INDEX

A	ansible-runner, 8
Ansible Azure dependencies	authentication (reactive user), 8
known issues, 8	awx-manage inventory_import user, 8
ansible-runner	browser auto-complete, 8
known issues, 8	bundled installer,8
authentication (reactive user)	database corruption, 8
known issues, 8	deleted default orgs, 8
<pre>awx-manage inventory_import user</pre>	duplicate Ansible-Galaxy
known issues, 8	credentials, 8
D	host comparisons, 8
В	job isolation, 8
browser auto-complete	LDAP authentication, 8
known issues,8	live event statuses, 8
bundled installer	local management, 8
known issues,8	login problems with social authentication,8
D	login via http,8
	lost isolated jobs, 8
database corruption	OAuth account recreation, 8
known issues, 8 deleted default orgs	proxy support,8
known issues, 8	SAML issues, 8
duplicate Ansible-Galaxy credentials	self-signed certs(VMWare),8
known issues, 8	session limit, 8
KIIOWII 135ue5, 0	sosreport, 8
G	ssh customization, 8
green dot	traceback error,8
live event statuses, 8	Ubuntu,8
rive event statuses, o	upgrades, 8
H	upgrading tower 3.8 existing
host comparisons	instance groups on OCP
known issues, 8	deployments, 8
	user cannot log in using
1	authentication, 8
issues, known, 8	VMWare self-signed certs, 8
	web sockets in safari,8
J	YAML traceback error,8
job isolation	L
known issues, 8	
IZ	known issues, 8
K	live event statuses
known issues, 8	green dot, 8
Ansible Azure dependencies 8	green doe, o

known issues, 8	upgrading tower 3.8 existing instance
red dot,8	groups on OCP deployments
local management	known issues, 8
known issues,8	user cannot log in using
locales supported, 15	authentication
login problems with social	known issues,8
authentication	V
known issues, 8	•
login via http	v4.0
known issues, 8	release notes, 2
lost isolated jobs known issues, 8	v4.0.1
KIIOWII 155ues, 6	release notes,2
0	release notes, 2
OAuth account recreation	v4.1.1
known issues, 8	release notes, 2
	v4.1.2
P	release notes, 2
proxy support	v4.1.3
known issues, 8	release notes, 2
	v4.2
R	release notes, 2
red dot	VMWare self-signed certs
live event statuses, 8	known issues, 8
release notes	١٨/
v4.0,2	W
v4.0.1,2	web sockets in safari
v4.1,2	known issues, 8
v4.1.1,2	Υ
v4.1.2,2	•
v4.1.3,2	YAML traceback error
v4.2,2	known issues, 8
S	
SAML issues	
known issues, 8 self-signed certs(<i>VMWare</i>)	
known issues, 8	
session limit	
known issues, 8	
sosreport	
known issues,8	
ssh customization	
known issues, 8	
Т	
traceback error	
known issues, 8	
U	
Ubuntu	
known issues, 8	
upgrades	
known issues, 8	

Index 20